

# Mobile Video in the Encrypted Era

Fred Koopmans Sr. Director, ByteMobile Product Management CANTO 2015

# Mobile operators are in the business of selling buckets of bytes

Voice and text are commodity add-ons to data packages in many markets

### 🛠 U.S. Cellular

300 <sub>мв</sub>	<b>1</b> <sub>GB</sub>	 <b>40</b> <sub>GB</sub>	50 <sub>GB</sub>
\$ <b>5</b> 00 /mo.	\$ <b>10</b> 00/mo.	\$ <b>260</b> <sup>00</sup> /mo.	* <b>335</b> 00/mo.
Device Connection Charge o	Device Connection Charge o	Device Connection Charge •	Device Connection Charge •
Earn 50 reward points /mo. o ADD TO CART	Earn 75 reward points /mo. o ADD TO CART	Earn 1050 reward points /mo. o	Earn 1300 reward points /mo. o ADD TO CART

laro-					
Plan	Capacidad Incluida	CFM sin IVA	CFM con IVA del 16%	Solución Gratuita a la que puede acceder una vez consumida la capacidad del plan	
Plan Sin Limite 1GB	1GB	\$ 25.776	\$ 29.900	Whatsapp	
Plan Navegación 2GB	2GB	\$ 35.427	\$ 41.095		
Plan Navegación 3GB	3GB	\$ 44.307	\$ 51.396	Chat (Joyn, Whatsapp, Yahoo Messenger, Gtalk),Mail	
Plan Navegación 5GB	5GB	\$ 53.187	\$ 61.697	yRedes Sociales (Facebook, Twitter y MySpace	
Plan Navegación 10GB	10GB	\$ 88.704	\$ 102.897		

4G LTE Plan		
Monthly Rental	Daily Capacity	Monthly Capacity
KD 9	3.5 GB	105 GB
KD 11	3.5 GB	105 GB
KD 13	5 GB	150 GB
KD 18	Unlimited*	Unlimited*

Fair Usage Policy applies.

Get a free 4G LTE router with a 12 month commitment.

🗣 PAKET 🔻	3G INTERNET V	• EK AVANTAJ	2	TURKCELL
Deneme Paketi	1 <sub>08</sub>	-	<b>3</b> TL/AY	>
250 MB Tanışma Paketi	250 мв	-	<b>7</b> TL/AY	>
500 MB Tanışma Paketi	500 мв	-	<b>9</b> TL / AY	>
1 GB Tanışma Paketi	<b>1</b> <sub>GB</sub>	-	<b>12</b> TL/AY	>

Video is guaranteed to consume lots of bytes

So the mobile network should be a mobile video network

# Video stalling is the dropped call of mobile broadband

If video drives usage and usage drives revenue, then stalling is a revenue killer!

Key KPIs:



Then...

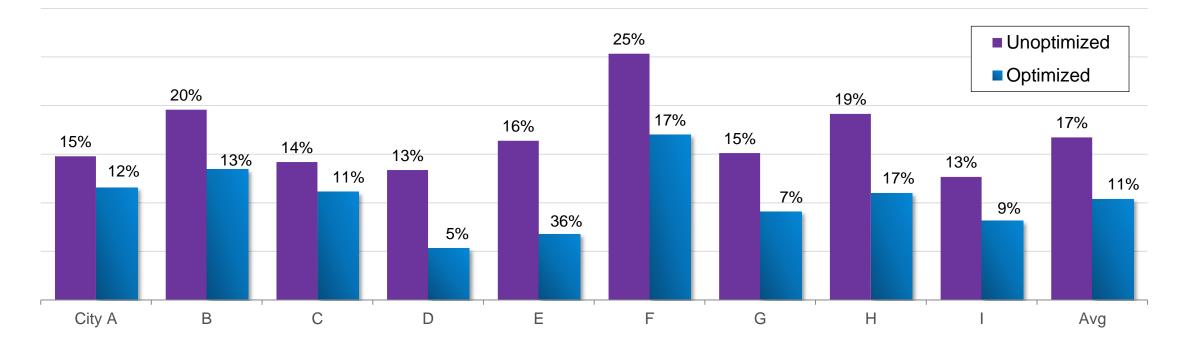


...and now



# A video dashboard tells you how big the stalling problem is...

#### Percent of Videos That Stalled w/ and w/out Optimization



#### ...and how well your optimization techniques are addressing it

Optimization provides balance between experience and efficiency

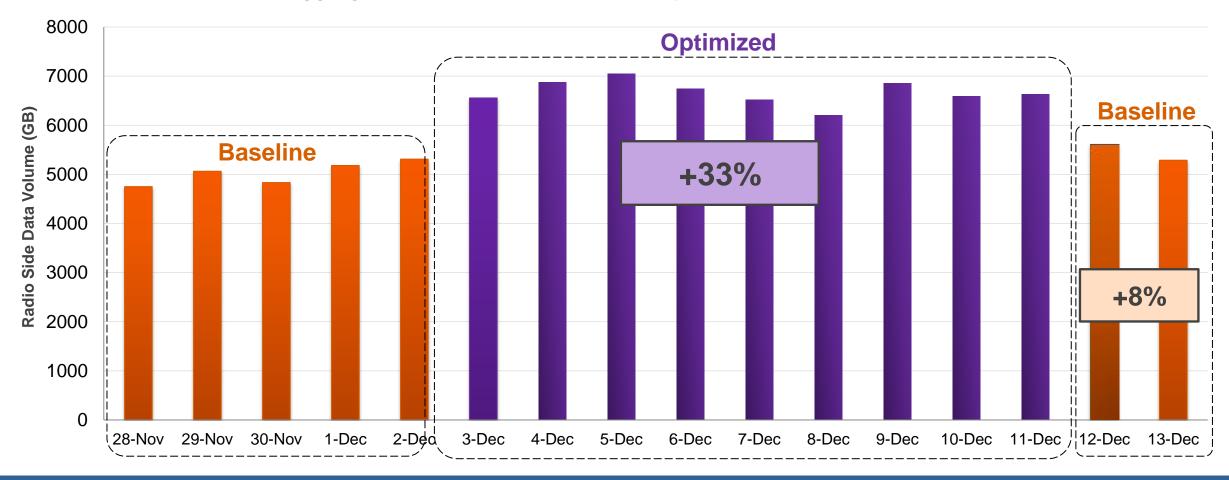
#### Without Optimization

#### 0 Excessive buffering = waste **Optimal** buffering -If it's too fast, slow it down. . If it's too slow, lower the quality so the network can Stalling = poor keep up. experience

With Optimization

### An optimized video experience leads to more data consumption

Aggregate 24-hr data consumption by optimization level applied



### ... more data consumption yields higher data revenue

# Once video is optimized, it becomes a differentiator


Vodafone Turkey advertisement: "Best network for video"



https://www.youtube.com/watch?v=ZtUn48\_-X-w

### A better video experience attracts new subscribers

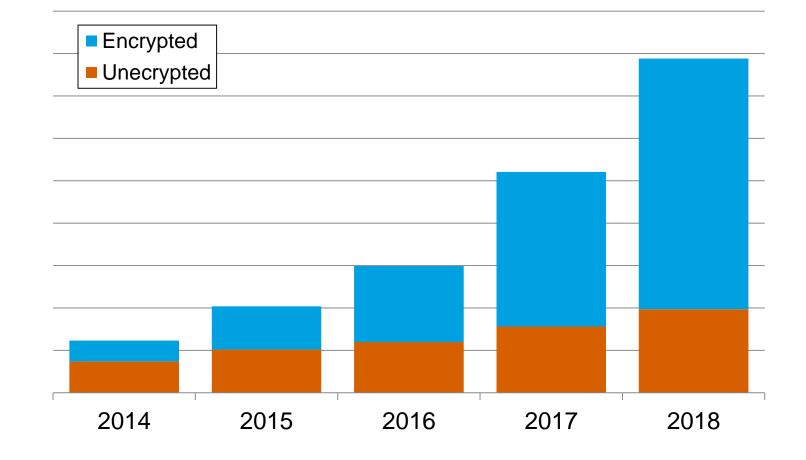
# The impact of encryption:



More than 50% of mobile data is encrypted today, and rising fast

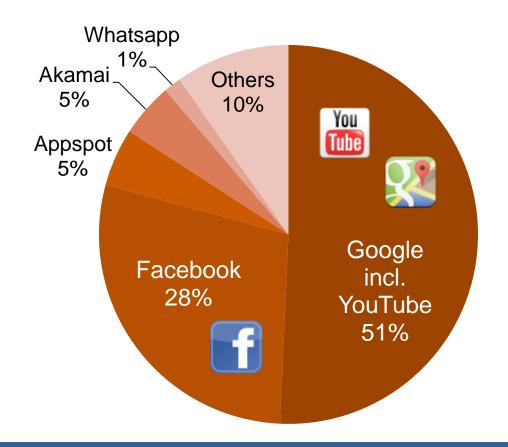
Citrix Mobile Data Forecast: 2014 - 2018

Citrix forecasts that 75% of mobile data traffic will be encrypted by 2018.



### But the sources of encrypted traffic are few

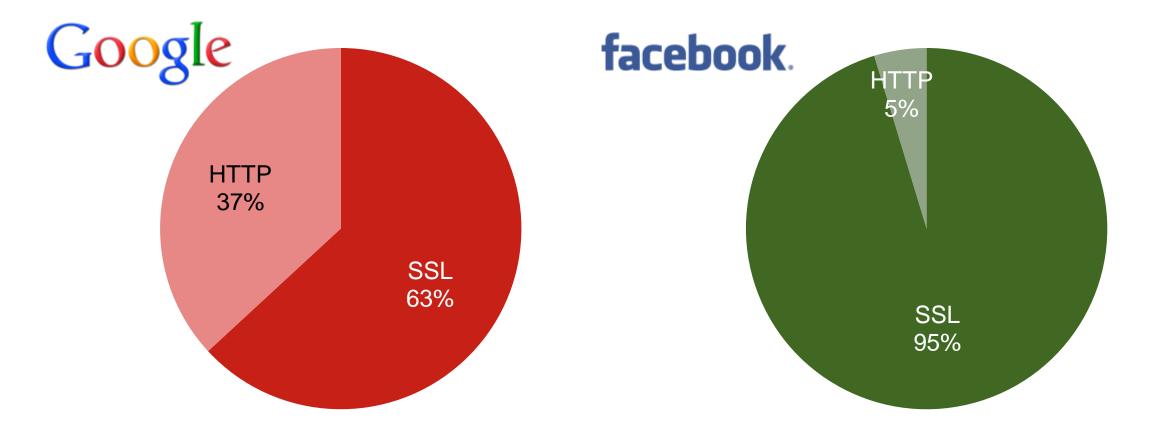
### **Total Encrypted Traffic**



### Three sites account for the majority of encrypted traffic

# Only 2/3 of Google traffic is encrypted at the moment

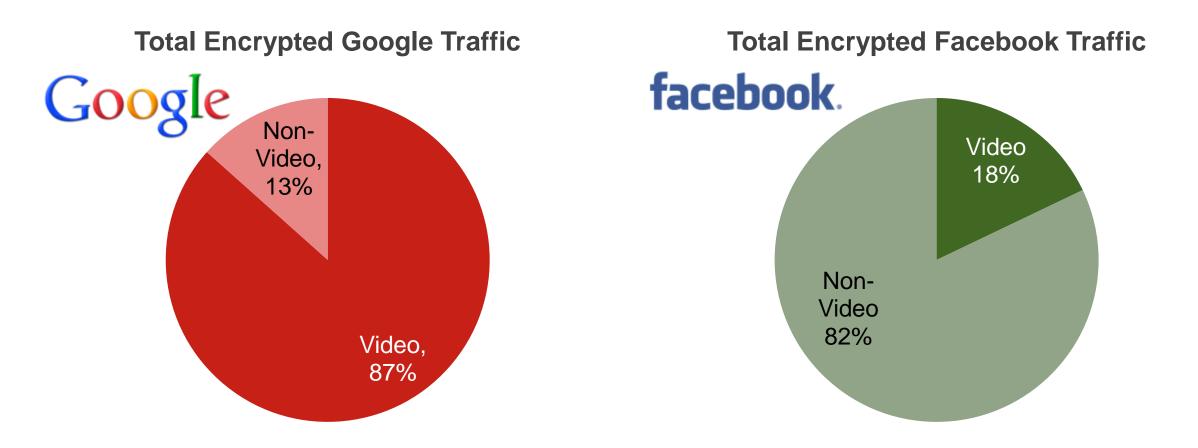
Vast majority of Facebook content is encrypted



### If Google and Facebook encrypt 100%, total encryption will rise another ~15%

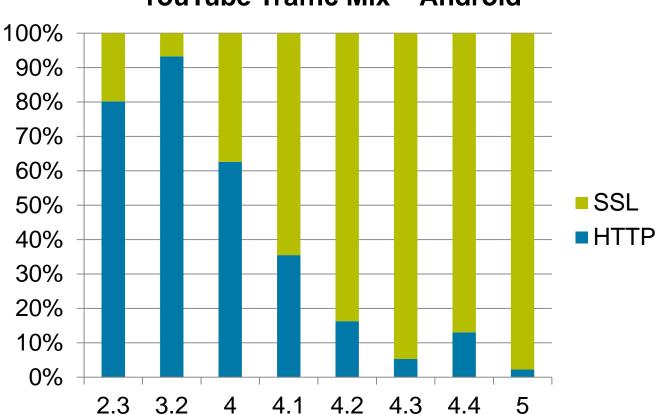
# Vast majority of encrypted Google traffic is video

Only a small amount of encrypted Facebook traffic is video



#### Roughly half of encrypted traffic is video. Without proper tools, this content is unmanageable.

# Encryption is more prevalent for newer Android devices




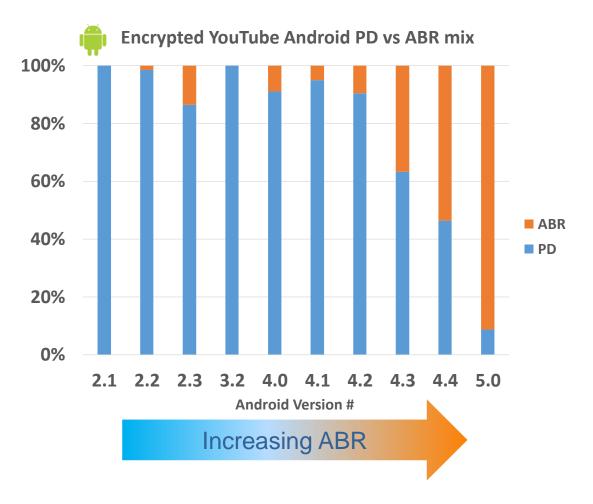
#### YouTube Traffic Mix – Android

### Android device use of SSL is highly dependent on version #

### Android upgrade cycle will shift more video traffic to use SSL

### ABR video formats are more prevalent on newer OS





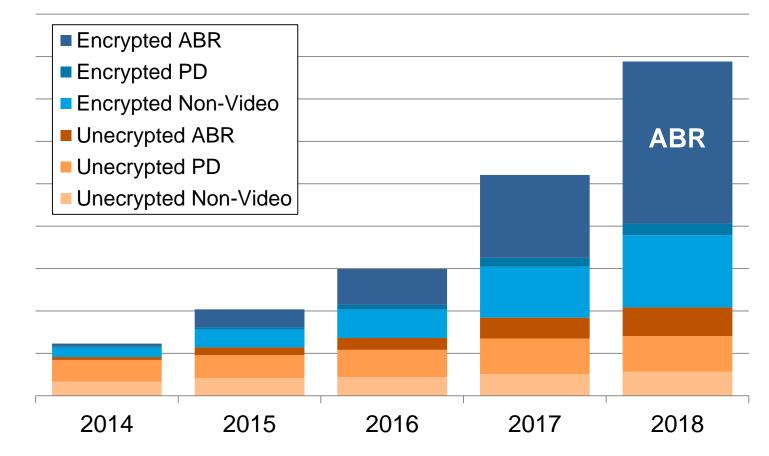
Smartphone device upgrade cycle will shift more YouTube video toward ABR protocols

### Encrypted ABR Video will become the single largest traffic class

Encrypted and Unencrypted ABR video will account for nearly 60% of mobile data traffic

by 2018.

Citrix Mobile Data Forecast: 2014 - 2018



### Why do mobile operators deploy ByteMobile?

Application Visibility	Enables fine-grained monitoring of application trends and experience, usage and efficiency KPIs
Improved Customer Experience	Improves the mobile data experience, providing competitive advantage, "best network" perception
Increased Network Efficiency	Reduces wasted data – data that doesn't create more revenue or improve experience
Increased Data Usage	A better experience leads subscribers to consume more revenue-producing data

These benefits apply whether the data traffic is encrypted or unencrypted

# Citrix **Byte**Mobile Elevate the mobile experience